

Who, how much and to whom? Understanding the UK grantmaking landscape

Brought to you by:















14,000+ grantmakers

gave grants worth over **£23 billion**

in 2023-24

Grant spending

rose by 7%

compared to the previous year



UKGrantmaking is brought to you by:











Supported by:





Investment










CITY BRIDGE FOUNDATION

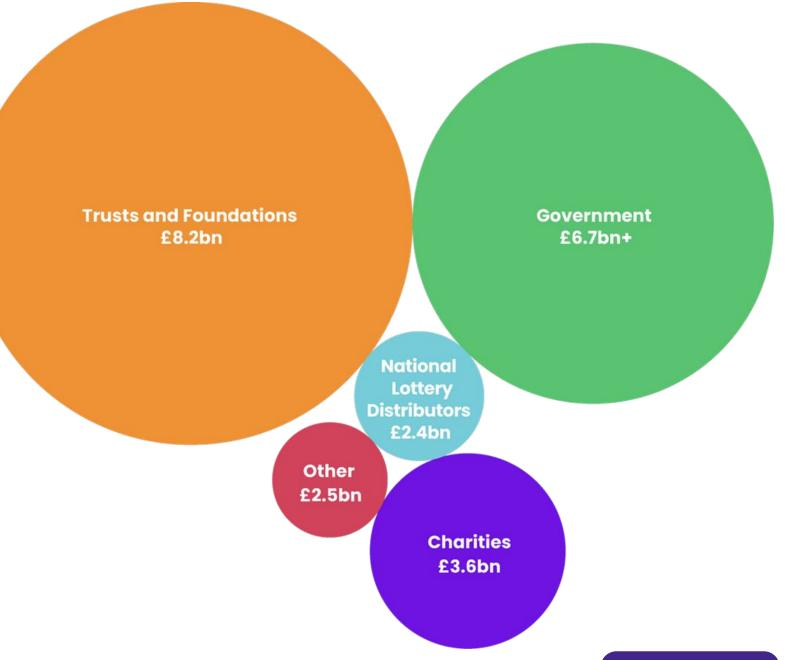








Spending on grants (£bn) 2023-24

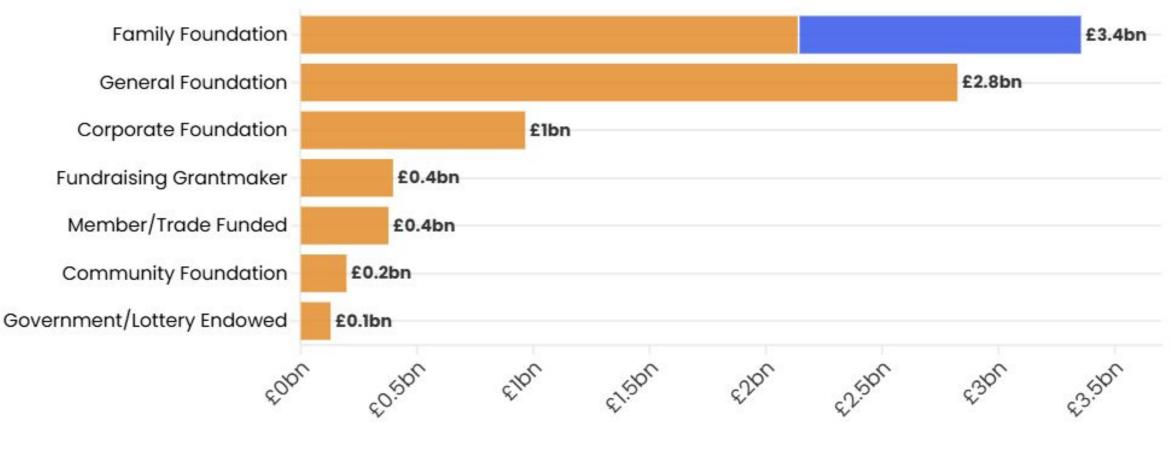




Trusts and Foundations

Grant spending by segment, 2023-24 (£bn)

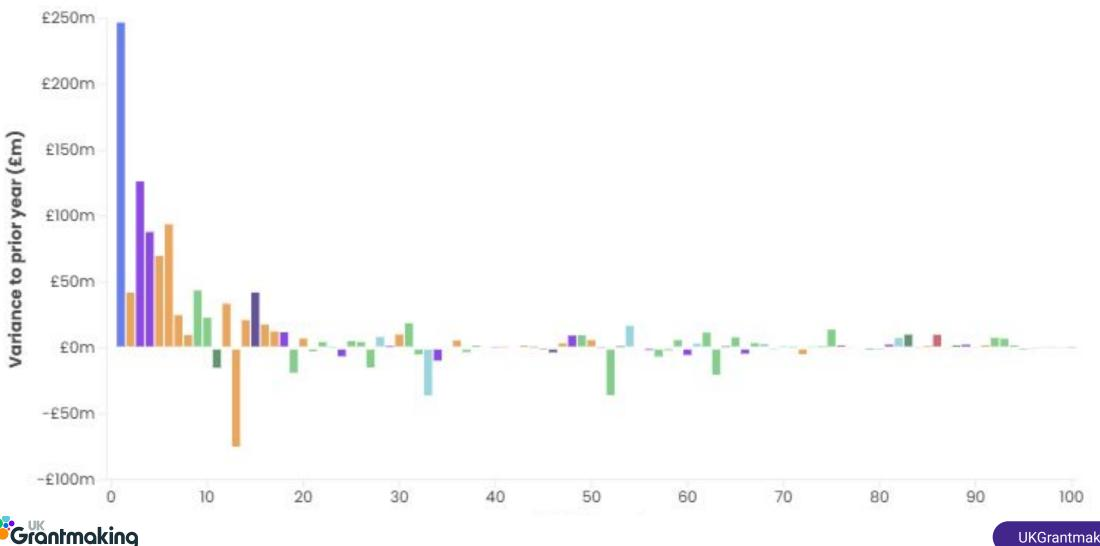
Total exc. Wellcome Trust
Wellcome Trust





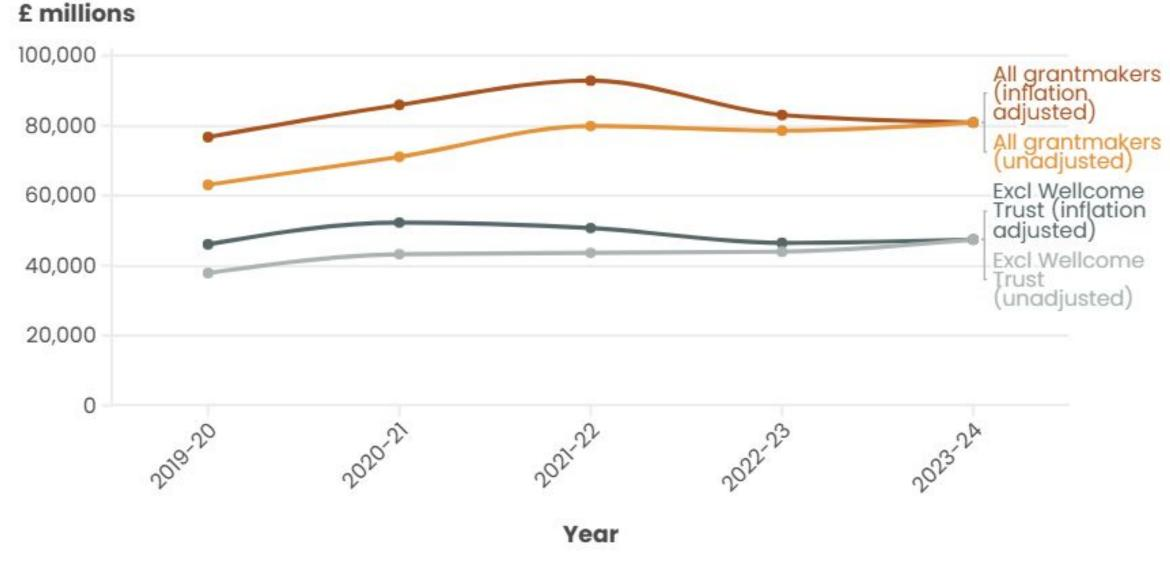
Foundations largest 100: Change in grantmaking

Community Foundation Corporate Foundation Family Foundation Fundraising Grantmaker General Foundation Government/Lottery Endowed Member/Trade Funded Wellcome Trust



UKGrantmaking.org

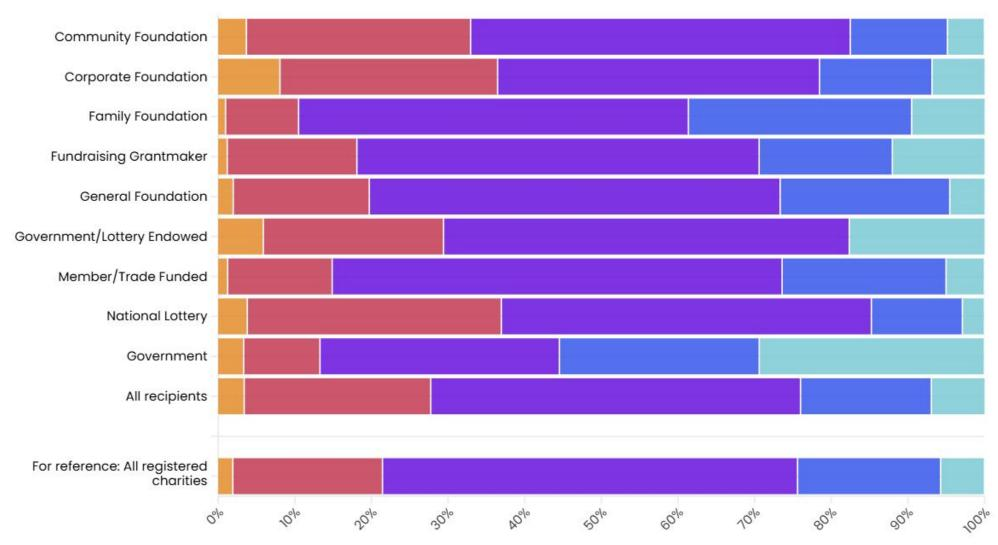
Endowments, five year trend





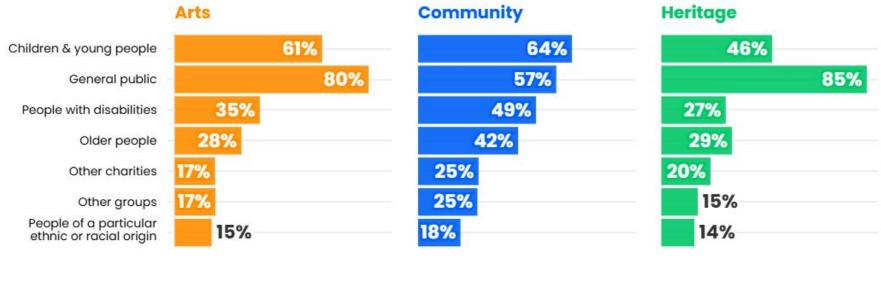
Grant recipients: Size of charity

Recipient income: Under £10k £10k to £100k £100k to £1m £1m to £10m over £10m

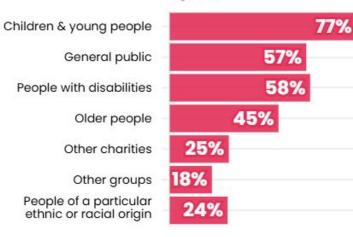




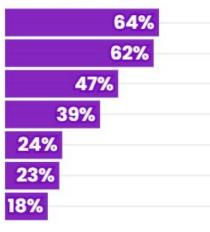
National Lottery distributors: Communities served



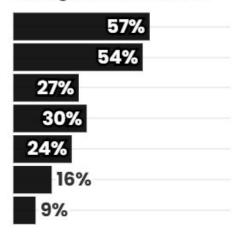
Sport



All distributors

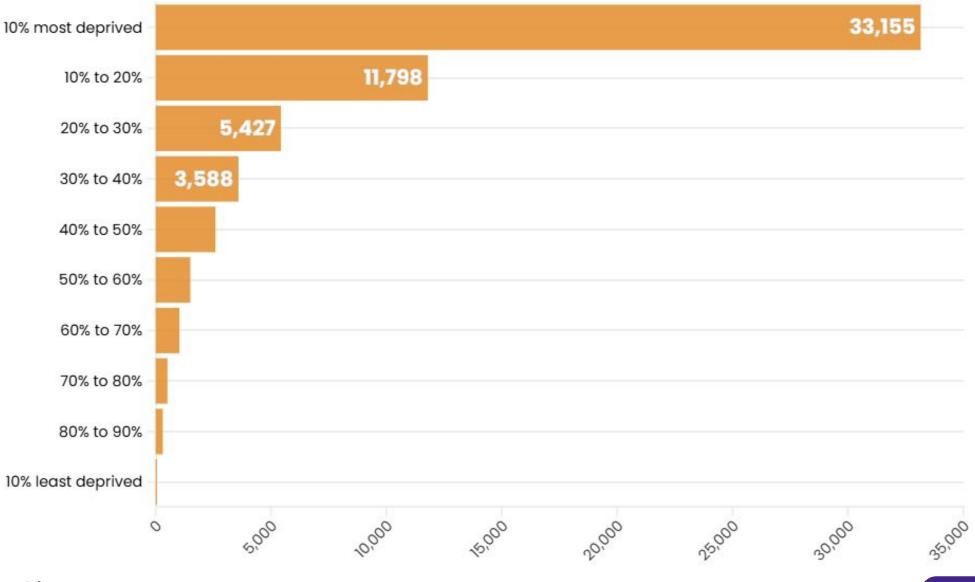


All registered charities





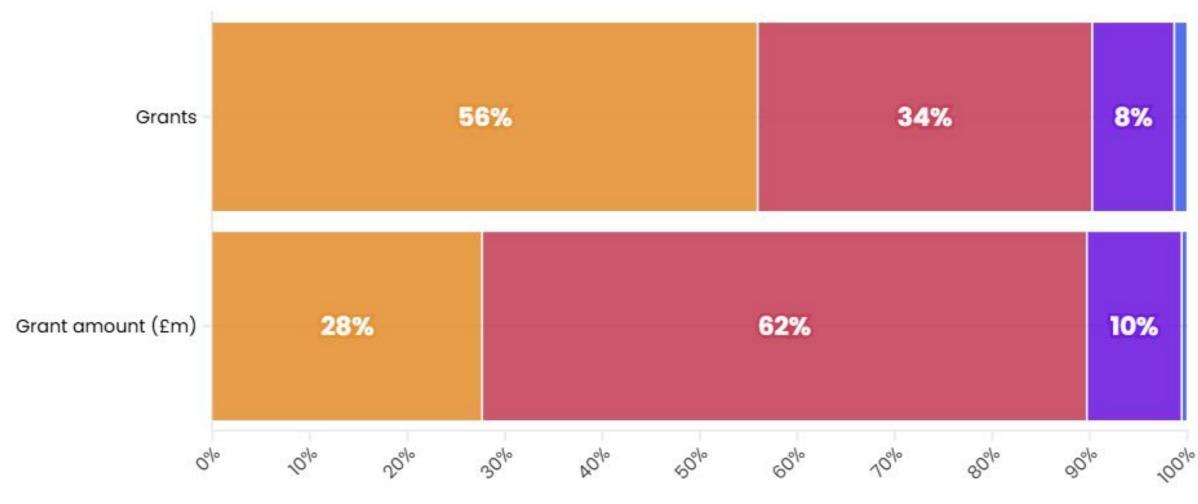
Grants to individuals: Deprivation (by ward)





Focus London: London registered charities

London only





Stories behind the data



Dividends Copital gains

 505
 505
 505
 505
 505
 505
 505
 505
 505
 505
 505
 505
 505
 505
 505
 505
 505
 505
 505
 505
 505
 505
 505
 505
 505
 505
 505
 505
 505
 505
 505
 505
 505
 505
 505
 505
 505
 505
 505
 505
 505
 505
 505
 505
 505
 505
 505
 505
 505
 505
 505
 505
 505
 505
 505
 505
 505
 505
 505
 505
 505
 505
 505
 505
 505
 505
 505
 505
 505
 505
 505
 505
 505
 505
 505
 505
 505
 505
 505
 505
 505
 505
 505
 505
 505
 505
 505
 505
 505
 505
 505
 505
 505
 505
 505
 505
 505
 505
 505
 505
 505
 505
 505
 505
 505

June 9, 2025

About... Total Return Investments

Why investment income is no longer a good predictor of grantmaking

Read now



Challenges and learning

- Making the most of the data available
- Changes to legal forms and asset transfers
- Geographical data limitations

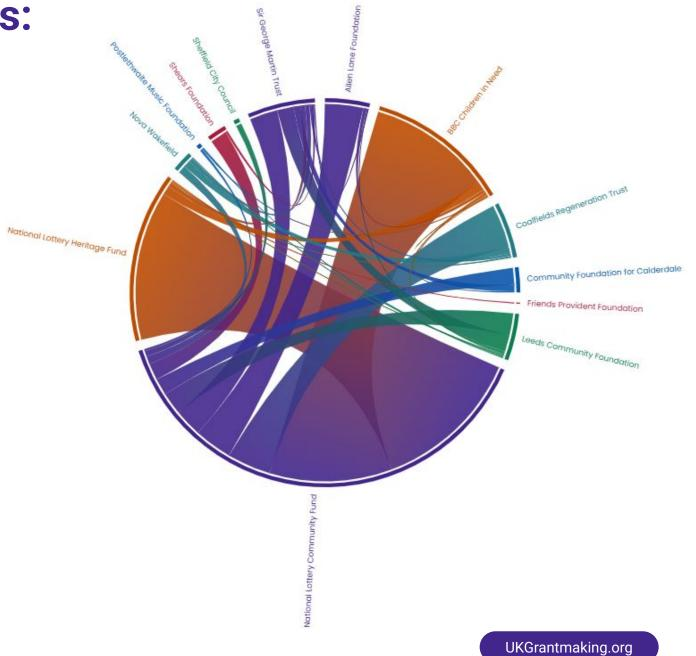


More grants data more insights

- If more funders share data, we can do more
- •Help us tell more complete story about UK, and Yorkshire
- Support available, talk to us about how we can help



Yorkshire Funders Members: Who funds with who?





Reflections and questions



Brought to you by:











Supported by:





Discussion

- What struck you about the data? What resonates with your experience, and what was surprising?
- What does the wider eco-system mean for you as individual funders, and as a network?
- What would be exciting to see in UKGrantmaking next year?



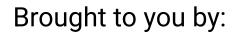
An invitation to visit UKGrantmaking.org

- Reflecting on position in the eco-system
- Understanding trends
- Considering potential emerging issues
- Benchmarking against peers
- Considering development of own data and analysis
- Identifying areas for deep-dives
- Explore Yorkshire in the full data download





Thank you













Supported by:



